
# POWERFOIL X3.0

Experience the transformative airflow of the industry's most powerful HVLS fan. Powerfoil X3.0 is purpose-built to deliver comfort and cost savings that motivate your workforce and revolutionize your facility. Its superior drive, hub, and airfoil systems provide the durability, safety, and efficiency you need to take your business to the next level.



### **KEY FEATURES**

- **Eight airfoils** with AirFence<sup>®</sup> system, winglets, and safety restraints
- **NitroSeal<sup>™</sup> gearbox** hermetically sealed for a lifetime of dependable operation
- **Oversized hub system** with platform for occupancy sensor or LED kit
- Greater airflow coverage area than any other Big Ass fan
- Pre-wired onboard VFD quickly dissipates heat and eliminates RFI and EMI noise
- Special motor packages and premium customization options

UP TO

**15 YEARS** 

ELECTRICAL



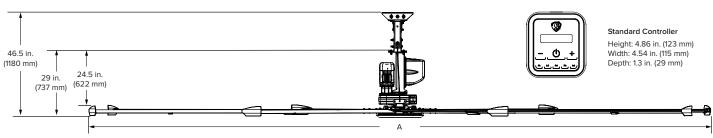


### **DISCOVER MORE ABOUT POWERFOIL X3.0**

Learn more at bigassfans.com/powerfoil-x30 or call 877.BIG.FANS for a free custom quote.

# POWERFOIL<sup>®</sup> X3.0

#### IT'S BIG. IT'S BAD. IT MOVES A TON OF AIR.



Pictured with 1 ft (305 mm) extension tube

Technical Specifications							
Fan	Diameter (A)	Weight <sup>1</sup>	Max Speed	Input Power and Required Breaker	Motor Horsepower	Airfoil Clearances	Max Operating Temperature
PFX3-12	12 ft (3.6 m)	245 lb (111 kg)	139 RPM		451	2 ft (0.6 m) on sides	
PFX3-14	14 ft (4.3 m)	254 lb (115 kg)	118 RPM	200–240 VAC, 50/60 Hz, 1 Ф, 30 A	1.5 hp (1.1 kW)	5 ft (1.5 m) below ceiling 2 ft (0.6 m) on sides	
PFX3-16	16 ft (4.9 m)	264 lb (120 kg)	99 RPM	200–240 VAC, 50/60 Hz, 3 Φ, 20 A			122°F
PFX3-18	18 ft (5.5 m)	281 lb (127 kg)	88 RPM	400–480 VAC, 50/60 Hz, 3 Ф, 10 A		6 ft (1.8 m) below ceiling	(50°C)
PFX3-20	20 ft (6.1 m)	290 lb (132 kg)	78 RPM	575–600 VAC, 50/60 Hz, 3 Φ, 10 A	2.0 hp (1.5 kW)	2 ft (0.6 m) on sides	]
PFX3-24	24 ft (7.3 m)	347 lb (157 kg)	65 RPM			7 ft (2.1 m) below ceiling	

Construction Features							
Airfoils	Motor and Drive	Onboard VFD and Functional Platform	Certi	fications	Mounting	Multi-Point Safety <sup>3</sup>	Colors
Eight patented Powerfoil airfoils (mill finish) Powerfoil winglets eliminate wind noise (BAF Yellow)	NitroSeal" Drive gearbox (STÖBER"); fully sealed drive enclosure resists corrosion and reduced heat buildup for longer life. Rated IP43; optional IP55 motor for harsh environments	Housed in an ABS/PVC-based enclosure with built-in heatsink; virtually eliminates RFI and EMI noise Functional platform integrates lights, security cameras, speakers, or other devices	Intertek	UL Standard 507 and CSA Standard 22.2 No. 113	Standard upper mount installs to I-beams and bar joists Optional kits allow for mounting to solid beams and purlins	Double safety cable system, airfoil retainers, hub safety clips, Grade 8 hardware, fire relay, guy wires, and airfoil restraint system	Standard colors are silver and yellow. Individualize your fan with one of our classic color upgrades, or work with our design consultants to create a shade that's all your own.

Controls							
Standard Controller	Integrations	BAFCon Upgrade <sup>4</sup>					
Made from durable UV-resistant materials Rated IP55 Intuitive touchscreen interface On/Off and variable speed control Password protection Powered by fan drive	Building automation systems (Modbus-RTU protocol or BACnet adapter) 0–10 V control Fire suppression systems	Integrated SmartSense technology automatically adjusts fan speed based on seasonal conditions 24-bit color LCD display with resistive touchscreen protected in sleek metal and ABS housing Powered by fan drive					

#### **Standard Controller**



Weight does not include mount or extension tube. Measure the distance from the tip of the winglet to the ceiling or major obstruction. Airfolf restraint system comes standard on 20–24 ft (E–73 m) fans and is an option for smaller diameter fans. The fire relay must be wired during install if required by local code. Guy wires are included with fans that have extension tubes 4ft (12 m) or longer. Optional upgrade available: ships expandely.

Lead times may vary. See full warranty for coverage information.



USA BIGASSFANS.COM 877-244-3267

BIGASSFANS.COM 844-924-4277

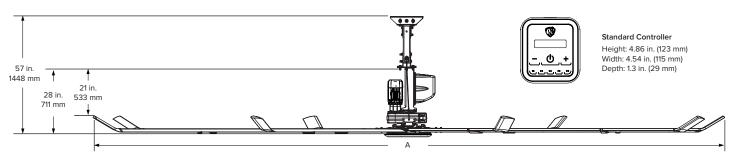
BIGASSFANS.COM/AU 1300 244 277

SINGAPORE BIGASSFANS.COM/SG 65 6709 8500

BIGASSFANS.COM/SG 603 5565 0888

# POWERFOIL<sup>®</sup> X3.0PLUS

#### IT'S BIG. IT'S BAD. IT MOVES A TON OF AIR.



Pictured with 2-ft (609-mm) extension tube

Technical Specifications							
Fan	Diameter (A)	Weight <sup>1</sup>	Max Speed	Input Power and Required Breaker	Motor Horsepower	Airfoil Clearances <sup>2</sup>	Max Operating Temperature
PPX3-12	14 ft (4.3 m)	249 lb (113 kg)	118 RPM		1.5 hp	2 ft (0.6 m) on sides	
PPX3-14	16 ft (4.9 m)	259 lb (117 kg)	99 RPM	200–240 VAC, 50/60 Hz, 1 Ф, 30 A	(1.1 kW)	6 ft (1.8 m) below ceiling	
PPX3-16	18 ft (5.5 m)	276 lb (125 kg)	89 RPM	200–240 VAC, 50/60 Hz, 3 Ф, 20 A		2 ft (0.6 m) on sides	122°F
PPX3-18	20 ft (6.1 m)	285 lb (129 kg)	78 RPM	400–480 VAC, 50/60 Hz, 3 Φ, 10 A	2.0 hp	7 ft (2.1 m) below ceiling	(50°C)
PPX3-20	22 ft (6.7 m)	334 lb (152 kg)	70 RPM	575–600 VAC, 50/60 Hz, 3 Φ, 10 A	(1.5 kW)	2 ft (0.6 m) on sides	
PPX3-24	24 ft (7.3 m)	343 lb (156 kg)	62 RPM			8 ft (2.4 m) below ceiling	

Airfoils	Motor and Drive	Onboard VFD and Functional Platform	Cert	ifications	Mounting	Multi-Point Safety <sup>3</sup>	Colors
Eight patented Powerfoil airfoils (mill finish) Powerfoil winglets eliminate wind noise (BAF Yellow)	and reduced heat buildup for longer life.	Housed in an ABS/PVC-based enclosure with built-in heatsink; virtually eliminates RFI and EMI noise Functional platform integrates lights, security cameras, speakers, or other devices	c Us Intertek	UL Standard 507 and CSA Standard 22.2 No. 113	Standard upper mount installs to I-beams and bar joists Optional kits allow for mounting to solid beams and purlins	Double safety cable system, airfoil retainers, hub safety clips, Grade 8 hardware, fire relay, guy wires, and airfoil restraint system	Standard colors are silver and yellow. Individualize your fan with one of our classic color upgrades, or work with our design consultants to create a shade that's all your own.

Controls							
Standard Controller	Integrations	BAFCon Upgrade <sup>4</sup>					
Made from durable UV-resistant materials Rated IP55 Intuitive touchscreen interface On/Off and variable speed control Password protection Powered by fan drive	Building automation systems (Modbus-RTU protocol and BACnet adapter) 0–10 V control Fire suppression systems	Integrated SmartSense technology automatically adjusts fan speed based on seasonal conditions 24-bit color LCD display with resistive touchscreen protected in sleek metal and ABS housing Powered by fan drive					

#### **Standard Controller**



Weight does not include mount or extension tube. Measure the distance from the tip of the winglet to the ceiling or major obstruction. Airoli restraint system comes standar of a 20-24 ft (6–73 m) fans and is an option for smaller diameter fans. The fire relay must be wired during install if required by local code. Guy wires are included with fans that have extension tubes 4 ft (12 m) or longer. Optional upgrade available: ships separately.



USA BIGASSFANS.COM 877-244-3267

BIGASSFANS.COM 844-924-4277

BIGASSFANS.COM/AU 1300 244 277

SINGAPORE BIGASSFANS.COM/SG 65 6709 8500

BIGASSFANS.COM/SG 603 5565 0888

Lead times may vary. See full warranty for coverage information.